

## **RESEARCH**

24 APRIL, 2020

#### Authors

Dinesh Bacham Associate Director–Research +1.212.553.2789 dinesh.bacham@moodys.com

Uliana Makarov Director-Research +1.212.553.3704 uliana.makarov@moodys.com

Jeffrey Perrella Associate Director–Risk & Finance Analytics +1.212.553.0044 jeffrey.perrella@moodys.com

Elena Marova Director–Risk & Finance Analytics +1.212.553.6988 elena.marova@moodys.com

#### **Contact Us**

Americas +1.212.553.1658 clientservices@moodys.com

Europe +44.20.7772.5454 clientservices.emea@moodys.com

Asia (Excluding Japan) +85.2.2916.1121 clientservices.asia@moodys.com

Japan +81.3.5408.4100 clientservices.japan@moodys.com

# COVID-19 Impact on North America Large Firm Credit Risk

#### Abstract

COVID-19 has become, and will likely continue to be, a major driver of credit risk. In this paper, we continue to monitor the impact of the coronavirus and the concurrent shock in oil prices on large firms in North America to identify which sectors have the greatest credit deterioration.

Using Moody's Analytics probability of default models, we see credit deterioration across firms of all sizes and industries from their through-the-cycle levels. Agriculture and Consumer Products sectors see the largest increase in default risk from through-the-cycle levels. Average size-weighted expected losses across industries more than double from pre-COVID-19 levels.

The as-of date for this analysis is April 7, 2020. In addition, this study considers only the aggregate impact of government aid as it is reflected in the equity market movements. This study does not consider the idiosyncratic effect of government assistance on individual companies. Moody's Analytics may make more updates as the situation develops.

## Table of Contents

Executive summary					
Data	3				
Analysis and results	4				
Methodology	4				
Results	4				
Impact on expected losses	5				
Conclusion	6				
Appendixes	7				
Appendix I: Credit Cycle Adjustment Overview	7				
Appendix II: Expected Movements in PIT PD Due to COVID-19	7				
Appendix III: Average Probability of Default by Rating Grade	9				

#### **Executive summary**

The purpose of this exercise is to identify which sectors can expect to sustain the greatest impact from COVID-19–related credit stressors. We performed this analysis by running firms' financial statements through default risk models and comparing the following risk measures:

- 1. **COVID-19 point-in-time (PIT) probability of default (PD).** This point-in-time probability of default risk measure includes the economic stress caused by the coronavirus pandemic and oil price shocks per the as-of date for this analysis.
- 2. **Through-the-cycle (TTC) PD.** This measure captures the risk level associated with firms' financial ratios without any consideration of prevailing credit cycle conditions.

We compare these measures to evaluate how COVID-19 point-in-time probability of default measures exceed through-the-cycle probability of default measures (TTC PD vs COVID-19 PD). We perform this analysis at an industry level and at the risk-band level within industries to identify which industries COVID-19 affects most and with what magnitude. We do not stress financials for individual firms because we expect that market reactions captured by the PIT PD reflect potential future changes in financials.

#### Data

The large firm sample includes 10,000 private and public firms. Over 90% of the firms are in the United States, and the rest of the firms are in Canada.

Exhibit 1 shows the distribution of firms by industry on the left and by total asset size on the right. Services, Trade, and Business Products are the most-represented industries in the sample though borrowers in the data span all the industry sectors in the model. The Unassigned sector is for firms that either do not have an industry identifier or are in an industry that does not map to the RiskCalc<sup>™</sup> model's sectors. Total asset size for this sample has a lower boundary of \$100 million.

20.0% 15.0% (%) 10.0% -irms(%) 10% 5.0% 100-200m 200-500m

Exhibit 1 Industry and size distribution for firms in the COVID-19 exercise sample

Source: Moody's Analytics Data Alliance

#### Analysis and results

#### Methodology

The analysis measures the impact of COVID-19 and the oil price shocks on default risk for borrowers. Our model uses financial statement data and associated default observations on historical data samples with defining characteristics similar to those of the data samples used in this exercise. We evaluate firms by their PD measure. The model produces through-the-cycle default risk measures using only firms' financial statements without any consideration of the prevailing credit cycle conditions. It also produces point-in-time default risk measures that account for the credit cycle by translating public equity market signals. The model also translates PD into a PD-implied rating.<sup>1</sup>

We compare these measures to evaluate how COVID-19 has changed point-in-time probability of default measures from through-the-cycle levels. We perform this analysis at an industry level and at the risk-band level within industries.

#### Results

Agriculture and Consumer Products see the greatest increase in risk

Sector

To measure the impact of recent events by rating grade, in Exhibit 2 we take a firm whose financial ratios imply a TTC PD rating of Baa2 (~0.35% PD) and apply the COVID-19 credit cycle adjustment of each industry to see how recent developments affect default probability at different starting risk levels. The unadjusted PIT PD shows how the credit cycle at the end of February affects ratings. By the end of February, many sectors already began to reflect credit negative pressure while some sectors remained more resilient, such as Utilities. We now see all industries are punitively affected by the current pandemic. Agriculture supplants Consumer Products from our previous study<sup>2</sup> as the sector with the highest average COVID-19 PIT PD. Utilities and Mining remain near the bottom of the list in terms of magnitude.

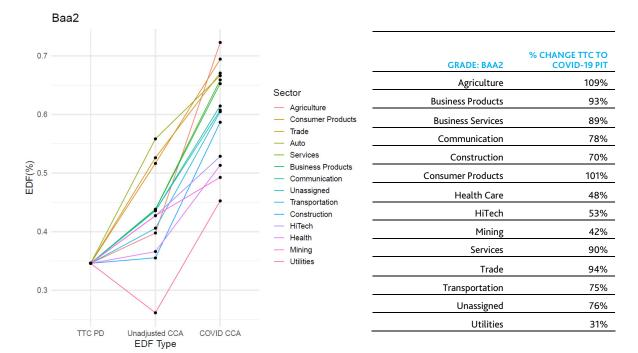
The table on the right in Exhibit 2 measures the PD movement for each sector from the TTC to the COVID-19 PIT PD. Users can apply this percentage change to their TTC PD to approximate the impact of the coronavirus on their portfolio. For example, if you have an agriculture firm that has a risk profile similar to a Baa2 risk rating with a TTC PD of 0.35%, you can multiply that 0.35% TTC PD by (1 + 109%) to get a point-in-time default risk measure of 0.73% that incorporates the coronavirus credit cycle stressors.

<sup>&</sup>lt;sup>1</sup> The PD-implied or EDF-implied rating is generally consistent with the default rates of bond ratings as measured by Moody's Investors Service Default Studies.

<sup>&</sup>lt;sup>2</sup> https://www.moodys.com/researchdocumentcontentpage.aspx?docid=PBC\_1222395

Appendix II: Expected Movements in PIT PD Due to COVID-19 presents tables with percentage change adjustments for each industry and implied-rating grade combination.

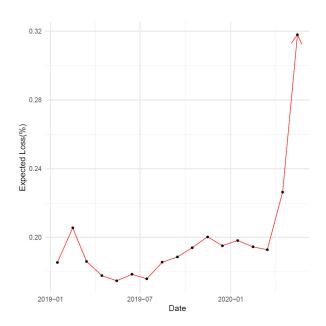
Exhibit 2 Change from the TTC PD to the COVID-19 PIT PD by industry for Baa2 firms



#### Impact on expected losses

To assess potential impacts on expected losses, we assume a constant loss given default (LGD) of 50% and multiply it by our monthly weighted average PIT PDs. Exhibit 3 charts the weighted average expected loss rates beginning in January 2019 through April 7, 2020. The final datapoint shows the COVID-19 PIT PD based on the latest credit cycle information. We see expected loss rates increase by roughly 68% since the onset of COVID-19. This is down from nearly 80% in our prior study.

Exhibit 3 Progression of expected loss rates

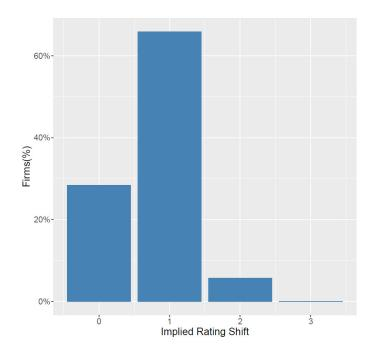


#### Conclusion

The global coronavirus contagion and the drop in oil prices has shocked firms across all sectors and sizes. Month-over-month, we typically do not expect many PIT risk rating grade changes—and if there are changes, they are usually not more than a one-rating grade upgrade or downgrade. Exhibit 4 illustrates that COVID-19 and oil price shocks have, in general, downgraded borrowers by one or two rating grades across sectors and firm sizes. Roughly 30% of borrowers see no rating grade impact, up from 10% in our prior study. More than 65% see a one-grade downgrade and roughly 5% see a two or more grade downgrade versus roughly 30% from our prior study.<sup>3</sup>

Although all industries are negatively affected, Agriculture and Consumer Products see the greatest increase in risk from TTC PD. The previously hardest-hit industries are showing some recovery in the COVID-19 PIT PD while the previously more resilient industries are maintaining their credit negative levels in the COVID-19 PIT PD. We continue to watch for the latest public market data that may influence the PIT PD.

Exhibit 4 Change in implied ratings due to the COVID-19 PIT PD (all downgrades)



<sup>&</sup>lt;sup>3</sup> https://www.moodys.com/researchdocumentcontentpage.aspx?docid=PBC\_1222395

### **Appendixes**

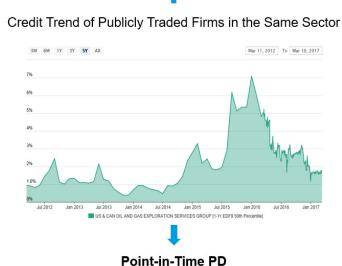
#### Appendix I: Credit Cycle Adjustment Overview

The credit cycle adjustment (CCA) model produces our PIT risk measures. It accounts for the credit cycle by combining the distance-to-default (DD). DD factors for a given month are obtained in the beginning of the next month. Data goes through quality checks and additional transformations to be released in the CCA for the following month.

Exhibit 5 illustrates the progression of the through-the-cycle default risk measure through our financial statement only (FSO) model (TTC PD model) before applying the adjustment to produce the point-in-time CCA default risk measure. The CCA model demonstrates how the current market signals compare to historical market signals. If the current credit environment is better than the historical average, we adjust the FSO EDF™ (Expected Default Frequency) down to arrive at a less risky CCA EDF. If the current credit environment is worse than the historical average, we adjust the FSO EDF up to arrive at a riskier CCA EDF. EDF is Moody's Analytics nomenclature for probability of default.

Financial Ratio Based PD (TTC PD)

Exhibit 5 Illustrative progression of the CCA model



#### Appendix II: Expected Movements in PIT PD Due to COVID-19

Change in EDF from the FSO to the COVID-19 CCA EDF

Exhibit 6 identifies the expected change in CCA EDF (PIT PD) relative to the FSO EDF (TTC PD) when using the latest credit market signals per this study's as-of date.

Exhibit 6 Change in PD from the TTC to the COVID-19 PIT PD

SECTOR	A1	A2	A3	BAA1	BAA2	BAA3	BA1	BA2	BA3	B1	B2	В3	CAA/C
Business Products	48%	113%	114%	66%	54%	51%	71%	89%	95%	73%	73%	90%	143%
HiTech	25%	67%	60%	39%	35%	35%	35%	53%	67%	36%	41%	42%	79%
Construction	34%	94%	81%	52%	45%	40%	50%	70%	75%	51%	51%	60%	102%
Communication	40%	109%	98%	62%	49%	43%	59%	78%	80%	61%	60%	72%	119%
Trade	54%	117%	120%	68%	58%	60%	73%	94%	106%	79%	82%	102%	161%
Services	50%	114%	118%	67%	56%	54%	72%	90%	99%	75%	76%	94%	149%
Mining	20%	58%	54%	37%	27%	31%	26%	42%	52%	34%	36%	31%	67%
Unassigned	38%	107%	94%	61%	48%	42%	57%	76%	78%	59%	57%	69%	114%
Consumer Products	62%	135%	124%	71%	63%	72%	76%	101%	112%	88%	83%	118%	183%
Auto	53%	115%	120%	68%	57%	57%	72%	93%	103%	78%	79%	99%	156%
Health	23%	63%	58%	38%	32%	34%	31%	48%	61%	35%	39%	38%	74%
Agriculture	63%	142%	125%	72%	66%	77%	81%	109%	113%	91%	84%	124%	192%
Transportation	37%	105%	92%	60%	48%	42%	56%	75%	78%	58%	57%	68%	113%
Utilities	16%	48%	41%	35%	20%	26%	17%	31%	32%	32%	29%	24%	53%

Exhibit 7 presents the change in five-year EDF (PD) that represents the longer-run impact of COVID-19 relative to the FSO EDF (TTC PD) when using the latest credit market signals per this study's as-of date.

Exhibit 7 Change in PD from the TTC to the COVID-19 PIT PD

A1	A2	А3	BAA1	BAA2	BAA3	BA1	BA2	BA3	B1	B2	В3	CAA/C
22%	36%	43%	37%	54%	86%	89%	91%	70%	50%	39%	47%	49%
17%	21%	29%	24%	31%	58%	54%	49%	48%	38%	24%	29%	31%
19%	24%	37%	27%	43%	75%	75%	70%	58%	43%	29%	36%	38%
20%	28%	41%	30%	46%	80%	85%	81%	64%	45%	33%	40%	42%
23%	42%	44%	43%	62%	98%	95%	96%	74%	53%	43%	51%	55%
22%	38%	43%	39%	57%	90%	91%	93%	71%	51%	40%	48%	51%
14%	19%	24%	22%	23%	47%	48%	41%	42%	31%	21%	25%	27%
20%	26%	40%	29%	45%	79%	84%	79%	62%	45%	32%	39%	41%
25%	47%	51%	51%	74%	110%	104%	101%	83%	58%	47%	57%	62%
23%	40%	43%	42%	60%	95%	93%	95%	73%	53%	42%	50%	53%
16%	20%	27%	23%	27%	54%	51%	46%	46%	35%	23%	28%	29%
25%	49%	54%	55%	80%	114%	109%	103%	87%	59%	49%	59%	65%
20%	26%	40%	28%	45%	79%	84%	78%	61%	44%	32%	39%	40%
12%	16%	19%	17%	16%	34%	37%	33%	36%	23%	17%	19%	21%
	22% 17% 19% 20% 23% 22% 14% 20% 25% 23% 16% 25% 20%	22%     36%       17%     21%       19%     24%       20%     28%       23%     42%       22%     38%       14%     19%       20%     26%       25%     47%       23%     40%       16%     20%       25%     49%       20%     26%	22%       36%       43%         17%       21%       29%         19%       24%       37%         20%       28%       41%         23%       42%       44%         22%       38%       43%         14%       19%       24%         20%       26%       40%         25%       47%       51%         23%       40%       43%         16%       20%       27%         25%       49%       54%         20%       26%       40%	22%         36%         43%         37%           17%         21%         29%         24%           19%         24%         37%         27%           20%         28%         41%         30%           23%         42%         44%         43%           22%         38%         43%         39%           14%         19%         24%         22%           20%         26%         40%         29%           25%         47%         51%         51%           23%         40%         43%         42%           16%         20%         27%         23%           25%         49%         54%         55%           20%         26%         40%         28%	22%         36%         43%         37%         54%           17%         21%         29%         24%         31%           19%         24%         37%         27%         43%           20%         28%         41%         30%         46%           23%         42%         44%         43%         62%           22%         38%         43%         39%         57%           14%         19%         24%         22%         23%           20%         26%         40%         29%         45%           25%         47%         51%         51%         74%           23%         40%         43%         42%         60%           16%         20%         27%         23%         27%           25%         49%         54%         55%         80%           20%         26%         40%         28%         45%	22%         36%         43%         37%         54%         86%           17%         21%         29%         24%         31%         58%           19%         24%         37%         27%         43%         75%           20%         28%         41%         30%         46%         80%           23%         42%         44%         43%         62%         98%           22%         38%         43%         39%         57%         90%           14%         19%         24%         22%         23%         47%           20%         26%         40%         29%         45%         79%           25%         47%         51%         51%         74%         110%           23%         40%         43%         42%         60%         95%           16%         20%         27%         23%         27%         54%           25%         49%         54%         55%         80%         114%           20%         26%         40%         28%         45%         79%	22%         36%         43%         37%         54%         86%         89%           17%         21%         29%         24%         31%         58%         54%           19%         24%         37%         27%         43%         75%         75%           20%         28%         41%         30%         46%         80%         85%           23%         42%         44%         43%         62%         98%         95%           22%         38%         43%         39%         57%         90%         91%           14%         19%         24%         22%         23%         47%         48%           20%         26%         40%         29%         45%         79%         84%           25%         47%         51%         51%         74%         110%         104%           23%         40%         43%         42%         60%         95%         93%           16%         20%         27%         23%         27%         54%         51%           25%         49%         54%         55%         80%         114%         109%           20%         26% <td>22%         36%         43%         37%         54%         86%         89%         91%           17%         21%         29%         24%         31%         58%         54%         49%           19%         24%         37%         27%         43%         75%         75%         70%           20%         28%         41%         30%         46%         80%         85%         81%           23%         42%         44%         43%         62%         98%         95%         96%           22%         38%         43%         39%         57%         90%         91%         93%           14%         19%         24%         22%         23%         47%         48%         41%           20%         26%         40%         29%         45%         79%         84%         79%           25%         47%         51%         51%         74%         110%         104%         101%           23%         40%         43%         42%         60%         95%         93%         95%           16%         20%         27%         23%         27%         54%         51%         46%</td> <td>22%         36%         43%         37%         54%         86%         89%         91%         70%           17%         21%         29%         24%         31%         58%         54%         49%         48%           19%         24%         37%         27%         43%         75%         75%         70%         58%           20%         28%         41%         30%         46%         80%         85%         81%         64%           23%         42%         44%         43%         62%         98%         95%         96%         74%           22%         38%         43%         39%         57%         90%         91%         93%         71%           14%         19%         24%         22%         23%         47%         48%         41%         42%           20%         26%         40%         29%         45%         79%         84%         79%         62%           25%         47%         51%         51%         74%         110%         104%         101%         83%           23%         40%         43%         42%         60%         95%         93%         9</td> <td>22%         36%         43%         37%         54%         86%         89%         91%         70%         50%           17%         21%         29%         24%         31%         58%         54%         49%         48%         38%           19%         24%         37%         27%         43%         75%         75%         70%         58%         43%           20%         28%         41%         30%         46%         80%         85%         81%         64%         45%           23%         42%         44%         43%         62%         98%         95%         96%         74%         53%           22%         38%         43%         39%         57%         90%         91%         93%         71%         51%           14%         19%         24%         22%         23%         47%         48%         41%         42%         31%           20%         26%         40%         29%         45%         79%         84%         79%         62%         45%           25%         47%         51%         51%         74%         110%         104%         101%         83%         <td< td=""><td>22%         36%         43%         37%         54%         86%         89%         91%         70%         50%         39%           17%         21%         29%         24%         31%         58%         54%         49%         48%         38%         24%           19%         24%         37%         27%         43%         75%         75%         70%         58%         43%         29%           20%         28%         41%         30%         46%         80%         85%         81%         64%         45%         33%           23%         42%         44%         43%         62%         98%         95%         96%         74%         53%         43%           22%         38%         43%         39%         57%         90%         91%         93%         71%         51%         40%           14%         19%         24%         22%         23%         47%         48%         41%         42%         31%         21%           20%         26%         40%         29%         45%         79%         84%         79%         62%         45%         32%           25%         47</td><td>22%         36%         43%         37%         54%         86%         89%         91%         70%         50%         39%         47%           17%         21%         29%         24%         31%         58%         54%         49%         48%         38%         24%         29%           19%         24%         37%         27%         43%         75%         75%         70%         58%         43%         29%         36%           20%         28%         41%         30%         46%         80%         85%         81%         64%         45%         33%         40%           23%         42%         44%         43%         62%         98%         95%         96%         74%         53%         43%         51%           22%         38%         43%         39%         57%         90%         91%         93%         71%         51%         40%         48%           14%         19%         24%         22%         23%         47%         48%         41%         42%         31%         21%         25%           20%         26%         40%         29%         45%         79%</td></td<></td>	22%         36%         43%         37%         54%         86%         89%         91%           17%         21%         29%         24%         31%         58%         54%         49%           19%         24%         37%         27%         43%         75%         75%         70%           20%         28%         41%         30%         46%         80%         85%         81%           23%         42%         44%         43%         62%         98%         95%         96%           22%         38%         43%         39%         57%         90%         91%         93%           14%         19%         24%         22%         23%         47%         48%         41%           20%         26%         40%         29%         45%         79%         84%         79%           25%         47%         51%         51%         74%         110%         104%         101%           23%         40%         43%         42%         60%         95%         93%         95%           16%         20%         27%         23%         27%         54%         51%         46%	22%         36%         43%         37%         54%         86%         89%         91%         70%           17%         21%         29%         24%         31%         58%         54%         49%         48%           19%         24%         37%         27%         43%         75%         75%         70%         58%           20%         28%         41%         30%         46%         80%         85%         81%         64%           23%         42%         44%         43%         62%         98%         95%         96%         74%           22%         38%         43%         39%         57%         90%         91%         93%         71%           14%         19%         24%         22%         23%         47%         48%         41%         42%           20%         26%         40%         29%         45%         79%         84%         79%         62%           25%         47%         51%         51%         74%         110%         104%         101%         83%           23%         40%         43%         42%         60%         95%         93%         9	22%         36%         43%         37%         54%         86%         89%         91%         70%         50%           17%         21%         29%         24%         31%         58%         54%         49%         48%         38%           19%         24%         37%         27%         43%         75%         75%         70%         58%         43%           20%         28%         41%         30%         46%         80%         85%         81%         64%         45%           23%         42%         44%         43%         62%         98%         95%         96%         74%         53%           22%         38%         43%         39%         57%         90%         91%         93%         71%         51%           14%         19%         24%         22%         23%         47%         48%         41%         42%         31%           20%         26%         40%         29%         45%         79%         84%         79%         62%         45%           25%         47%         51%         51%         74%         110%         104%         101%         83% <td< td=""><td>22%         36%         43%         37%         54%         86%         89%         91%         70%         50%         39%           17%         21%         29%         24%         31%         58%         54%         49%         48%         38%         24%           19%         24%         37%         27%         43%         75%         75%         70%         58%         43%         29%           20%         28%         41%         30%         46%         80%         85%         81%         64%         45%         33%           23%         42%         44%         43%         62%         98%         95%         96%         74%         53%         43%           22%         38%         43%         39%         57%         90%         91%         93%         71%         51%         40%           14%         19%         24%         22%         23%         47%         48%         41%         42%         31%         21%           20%         26%         40%         29%         45%         79%         84%         79%         62%         45%         32%           25%         47</td><td>22%         36%         43%         37%         54%         86%         89%         91%         70%         50%         39%         47%           17%         21%         29%         24%         31%         58%         54%         49%         48%         38%         24%         29%           19%         24%         37%         27%         43%         75%         75%         70%         58%         43%         29%         36%           20%         28%         41%         30%         46%         80%         85%         81%         64%         45%         33%         40%           23%         42%         44%         43%         62%         98%         95%         96%         74%         53%         43%         51%           22%         38%         43%         39%         57%         90%         91%         93%         71%         51%         40%         48%           14%         19%         24%         22%         23%         47%         48%         41%         42%         31%         21%         25%           20%         26%         40%         29%         45%         79%</td></td<>	22%         36%         43%         37%         54%         86%         89%         91%         70%         50%         39%           17%         21%         29%         24%         31%         58%         54%         49%         48%         38%         24%           19%         24%         37%         27%         43%         75%         75%         70%         58%         43%         29%           20%         28%         41%         30%         46%         80%         85%         81%         64%         45%         33%           23%         42%         44%         43%         62%         98%         95%         96%         74%         53%         43%           22%         38%         43%         39%         57%         90%         91%         93%         71%         51%         40%           14%         19%         24%         22%         23%         47%         48%         41%         42%         31%         21%           20%         26%         40%         29%         45%         79%         84%         79%         62%         45%         32%           25%         47	22%         36%         43%         37%         54%         86%         89%         91%         70%         50%         39%         47%           17%         21%         29%         24%         31%         58%         54%         49%         48%         38%         24%         29%           19%         24%         37%         27%         43%         75%         75%         70%         58%         43%         29%         36%           20%         28%         41%         30%         46%         80%         85%         81%         64%         45%         33%         40%           23%         42%         44%         43%         62%         98%         95%         96%         74%         53%         43%         51%           22%         38%         43%         39%         57%         90%         91%         93%         71%         51%         40%         48%           14%         19%         24%         22%         23%         47%         48%         41%         42%         31%         21%         25%           20%         26%         40%         29%         45%         79%

## Appendix III: Average Probability of Default by Rating Grade

Exhibit 8 presents the average EDF (or PD) by rating grade.

Exhibit 8 Average PD by rating grade

	AVERAGE PD
RATING	AVERAGE PD
Aaa	0.01%
Aa1	0.02%
Aa2	0.04%
Aa3	0.07%
A1	0.11%
A2	0.16%
A3	0.20%
Baa1	0.25%
Baa2	0.35%
Baa3	0.53%
Ba1	0.85%
Ba2	1.35%
Ba3	2.02%
B1	3.03%
B2	4.55%
В3	6.82%
Caa/C	17.10%

© 2020 Moody's Corporation, Moody's Investors Service, Inc., Moody's Analytics, Inc. and/or their licensors and affiliates (collectively, "MOODY'S"). All rights reserved.

CREDIT RATINGS ISSUED BY MOODY'S INVESTORS SERVICE, INC. AND/OR ITS CREDIT RATINGS AFFILIATES ARE MOODY'S CURRENT OPINIONS OF THE RELATIVE FUTURE CREDIT RISK OF ENTITIES, CREDIT COMMITMENTS, OR DEBT OR DEET-LIKE SECURITIES, AND MATERIALS, PRODUCTS, SERVICES AND INFORMATION PUBLISHED BY MOODY'S (COLLECTIVELY, "PUBLICATIONS") MAY INCLUDE SUCH CURRENT OPINIONS. MOODY'S INVESTORS SERVICE DEFINES CREDIT RISK AS THE RISK THAT AN ENTITY MAY NOT MEET ITS CONTRACTUAL FINANCIAL OBLIGATIONS AS THEY COME DUE AND ANY ESTIMATED FINANCIAL LOSS IN THE EVENT OF DEFAULT OR IMPAIRMENT. SEE MOODY'S RATING SYMBOLS AND DEFINITIONS PUBLICATION FOR INFORMATION ON THE TYPES OF CONTRACTUAL FINANCIAL OBLIGATIONS ADDRESSED BY MOODY'S RATING SYMBOLS AND DEFINITIONS PUBLICATION FOR INFORMATION ON THE TYPES OF CONTRACTUAL FINANCIAL OBLIGATIONS ADDRESSED BY MOODY'S INVESTORS SERVICE CREDIT RATINGS. CREDIT RATINGS DO NOT ADDRESS ANY OTHER RISK, INCLUDING BUT NOT LIMITED TO: LIQUIDITY RISK, MARKET VALUE RISK, OR PRICE VOLATILITY. CREDIT RATINGS, NON-CREDIT ASSESSMENTS ("ASSESSMENTS"), AND OTHER OPINIONS INCLUDED IN MOODY'S PUBLICATIONS AND ROT STATEMENTS OF CURRENT OR HISTORICAL FACT. MOODY'S PUBLICATIONS MAY ALSO INCLUDE QUANTITATIVE MODEL-BASED ESTIMATES OF CREDIT RISK AND RELATED OPINIONS OR COMMENTARY PUBLISHED BY MOODY'S ANALYTICS, INC. AND/OR ITS AFFILIATES. MOODY'S CREDIT RATINGS, ASSESSMENTS, OTHER OPINIONS AND PUBLICATIONS DO NOT CONSTITUTE OR PROVIDE INVESTMENT OR FINANCIAL ADVICE, AND MOODY'S CREDIT RATINGS, ASSESSMENTS, OTHER OPINIONS AND PUBLICATIONS ARE NOT AND DO NOT PROVIDE RECOMMENDATIONS TO PURCHASE, SELL, OR HOLD PARTICULAR SECURITIES. MOODY'S CREDIT RATINGS, ASSESSMENTS, OTHER OPINIONS AND PUBLICATIONS AND PUBLICATIONS DO NOT COMMENT ON THE SUITABILITY OF AN INVESTMENT FOR ANY PARTICULAR INVESTOR. MOODY'S ISSUES ITS CREDIT RATINGS, ASSESSMENTS AND OTHER OPINIONS AND PUBLISHED WILL, WITH DUE CARE, MAKE ITS OWN STUDY AND EVALUATION OF EACH SECURITY THAT IS UNDER CONSIDERATION FOR PURCHASE, HOLDING, OR SALE.

MOODY'S CREDIT RATINGS, ASSESSMENTS, OTHER OPINIONS, AND PUBLICATIONS ARE NOT INTENDED FOR USE BY RETAIL INVESTORS AND IT WOULD BE RECKLESS AND INAPPROPRIATE FOR RETAIL INVESTORS TO USE MOODY'S CREDIT RATINGS, ASSESSMENTS, OTHER OPINIONS OR PUBLICATIONS WHEN MAKING AN INVESTMENT DECISION. IF IN DOUBT YOU SHOULD CONTACT YOUR FINANCIAL OR OTHER PROFESSIONAL ADVISER.

ALL INFORMATION CONTAINED HEREIN IS PROTECTED BY LAW, INCLUDING BUT NOT LIMITED TO, COPYRIGHT LAW, AND NONE OF SUCH INFORMATION MAY BE COPIED OR OTHERWISE REPRODUCED, REPACKAGED, FURTHER TRANSMITTED, TRANSFERRED, DISSEMINATED, REDISTRIBUTED OR RESOLD, OR STORED FOR SUBSEQUENT USE FOR ANY SUCH PURPOSE, IN WHOLE OR IN PART, IN ANY FORM OR MANNER OR BY ANY MEANS WHATSOEVER, BY ANY PERSON WITHOUT MOODY'S PRIOR WRITTEN CONSENT.

MOODY'S CREDIT RATINGS, ASSESSMENTS, OTHER OPINIONS AND PUBLICATIONS ARE NOT INTENDED FOR USE BY ANY PERSON AS A BENCHMARK AS THAT TERM IS DEFINED FOR REGULATORY PURPOSES AND MUST NOT BE USED IN ANY WAY THAT COULD RESULT IN THEM BEING CONSIDERED A BENCHMARK.

All information contained herein is obtained by MOODY'S from sources believed by it to be accurate and reliable. Because of the possibility of human or mechanical error as well as other factors, however, all information contained herein is provided "AS IS" without warranty of any kind. MOODY'S adopts all necessary measures so that the information it uses in assigning a credit rating is of sufficient quality and from sources MOODY'S considers to be reliable including, when appropriate, independent third-party sources. However, MOODY'S is not an auditor and cannot in every instance independently verify or validate information received in the rating process or in preparing its

To the extent permitted by law, MOODY'S and its directors, officers, employees, agents, representatives, licensors and suppliers disclaim liability to any person or entity for any indirect, special, consequential, or incidental losses or damages whatsoever arising from or in connection with the information contained herein or the use of or inability to use any such information, even if MOODY'S or any of its directors, officers, employees, agents, representatives, licensors or suppliers is advised in advance of the possibility of such losses or damages, including but not limited to: (a) any loss of present or prospective profits or (b) any loss or damage arising where the relevant financial instrument is not the subject of a particular credit rating assigned by MOODY'S.

To the extent permitted by law, MOODY'S and its directors, officers, employees, agents, representatives, licensors and suppliers disclaim liability for any direct or compensatory losses or damages caused to any person or entity, including but not limited to by any negligence (but excluding fraud, willful misconduct or any other type of liability that, for the avoidance of doubt, by law cannot be excluded) on the part of, or any contingency within or beyond the control of, MOODY'S or any of its directors, officers, employees, agents, representatives, licensors or suppliers, arising from or in connection with the information contained herein or the use of or inability to use any such information.

NO WARRANTY, EXPRESS OR IMPLIED, AS TO THE ACCURACY, TIMELINESS, COMPLETENESS, MERCHANTABILITY OR FITNESS FOR ANY PARTICULAR PURPOSE OF ANY CREDIT RATING, ASSESSMENT, OTHER OPINION OR INFORMATION IS GIVEN OR MADE BY MOODY'S IN ANY FORM OR MANNER WHATSOEVER.

Moody's Investors Service, Inc., a wholly-owned credit rating agency subsidiary of Moody's Corporation ("MCO"), hereby discloses that most issuers of debt securities (including corporate and municipal bonds, debentures, notes and commercial paper) and preferred stock rated by Moody's Investors Service, Inc. have, prior to assignment of any credit rating, agreed to pay to Moody's investors Service, Inc. for credit ratings opinions and services rendered by it fees ranging from \$1,000 to approximately \$2,700,000. MCO and Moody's investors Service also maintain policies and procedures to address the independence of Moody's Investors Service credit ratings and credit rating processes. Information regarding certain affiliations that may exist between directors of MCO and rated entities, and between entities who hold credit ratings from Moody's Investors Service and have also publicly reported to the SEC an ownership interest in MCO of more than 5%, is posted annually at <a href="https://www.moodys.com">www.moodys.com</a> under the heading "Investor Relations — Corporate Governance — Director and Shareholder Affiliation Policy."

Additional terms for Australia only: Any publication into Australia of this document is pursuant to the Australian Financial Services License of MOODY'S affiliate, Moody's Investors Service Pty Limited ABN 61 003 399 657AFSL 336969 and/or Moody's Analytics Australia Pty Ltd ABN 94 105 136 972 AFSL 383569 (as applicable). This document is intended to be provided only to "wholesale clients" within the meaning of section 761G of the Corporations Act 2001. By continuing to access this document from within Australia, you represent to MOODY'S that you are, or are accessing the document as a representative of, a "wholesale client" and that neither you nor the entity ov represent will directly or indirectly disseminate this document or its contents to "retail clients" within the meaning of section 761G of the Corporations Act 2001. MOODY'S credit rating is an opinion as to the creditworthiness of a debt obligation of the issuer, not on the equity securities of the issuer or any form of security that is available to retail investors.

Additional terms for Japan only: Moody's Japan K.K. ("MJKK") is a wholly-owned credit rating agency subsidiary of Moody's Group Japan G.K., which is wholly-owned by Moody's Overseas Holdings Inc., a wholly-owned subsidiary of MCO. Moody's SF Japan K.K. ("MSFJ") is a wholly-owned credit rating agency subsidiary of MJKK. MSFJ is not a Nationally Recognized Statistical Rating Organization ("NRSRO"). Therefore, credit ratings assigned by MSFJ are Non-NRSRO Credit Ratings. Non-NRSRO Credit Ratings are assigned by an entity that is not a NRSRO and, consequently, the rated obligation will not qualify for certain types of treatment under U.S. laws. MJKK and MSFJ are credit rating agencies registered with the Japan Financial Services Agency and their registration numbers are FSA Commissioner (Ratings) No. 2 and 3 respectively.

MJKK or MSFJ (as applicable) hereby disclose that most issuers of debt securities (including corporate and municipal bonds, debentures, notes and commercial paper) and preferred stock rated by MJKK or MSFJ (as applicable) have, prior to assignment of any credit rating, agreed to pay to MJKK or MSFJ (as applicable) for credit ratings opinions and services rendered by it fees ranging from JPY125,000 to approximately JPY250,000,000.

MJKK and MSFJ also maintain policies and procedures to address Japanese regulatory requirements.